Automated Volume Scan Evaluation and Termination (AVSET)

Joe N Chrisman
Engineering Branch
Radar Operations Center (ROC)

AVSET Overview

- The basic premise of the Automated Volume Scan Evaluation and Termination (AVSET) function is to terminate the current volume scan after the radar has scanned all the elevations with important return.
- Once the data collection elevation overshoots the available radar return the volume scan is terminated (because there is no benefit realized by continuing the execution of the current volume scan) and a new volume scan is begun.

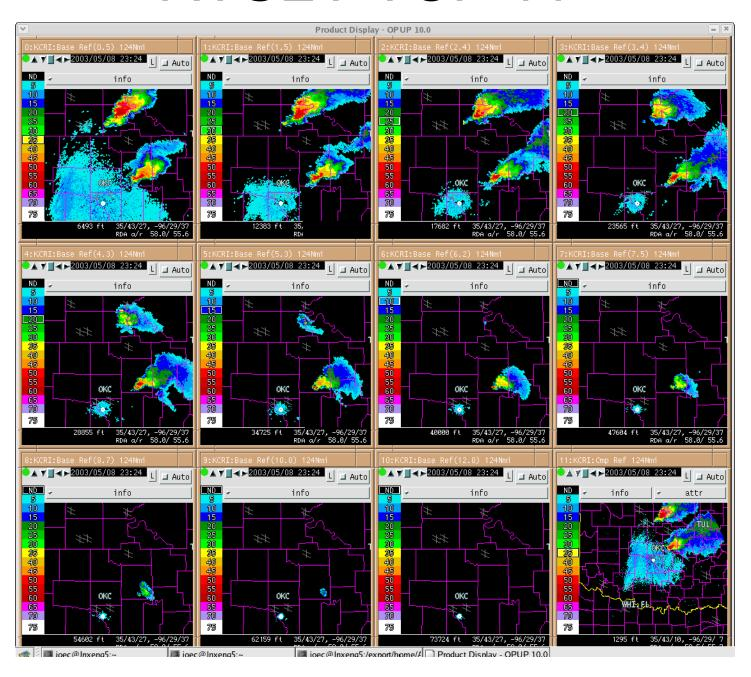
AVSET Overview (cont)

- To ensure adequate vertical coverage to support precipitation accumulation processing, the AVSET process will only run on elevations higher than 5.0°.
- Two conditions must be met before the AVSET process will terminate a volume scan:
 - The areal coverage of reflectivity above 30 dBZ must be less than 30 km2 and
 - The areal coverage of reflectivity above 18 dBZ must be less than 80 km2.

NOTE: These parameters would be adaptable and would be modified if warranted by test results

The AVSET-commanded volume scan termination would emulate the normal "end of volume scan" processing as opposed to the restart volume scan process.

AVSET VCP 11

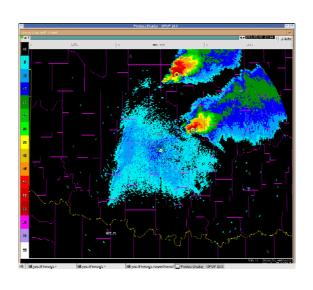


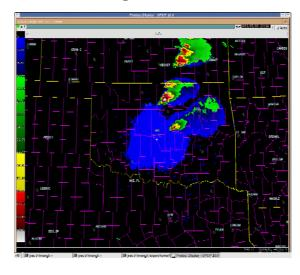
Example Volume Scan Times

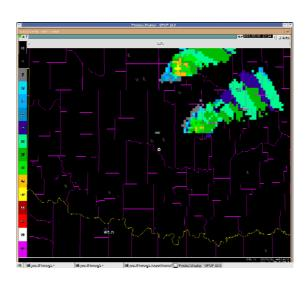
AVSET-Controlled Shortest VCP 11		AVSET-Controlled Shortest VCP 12		AVSET-Controlled Shortest VCP 212		AVSET-Controlled Shortest VCP 21	
Elevations	Time (sec)	Elevations	Time (sec)	Elevations	Time (sec)	Elevations	Time (sec)
0.5	19	0.5	17	0.5	17	0.5	32
0.5	19	0.5	14	0.5	21	0.5	32
1.5	18	0.9	17	0.9	17	1.5	32
1.5	19	0.9	14	0.9	21	1.5	32
2.4	22	1.3	17	1.3	17	2.4	32
3.4	20	1.3	14	1.3	21	3.4	32
4.3	20	1.8	15	1.8	15	4.3	32
5.3	21	2.4	14	2.4	14	6.0	32
6.2	21	3.1	14	3.1	14	9.9	25
		4.0	14	4.0	14		
		5.1	14	5.1	14		
		6.4	13	6.4	13		
Scan time	179		177		197		281
Ret/Trans	13		13		13		15
Total Time	192		190		210		296

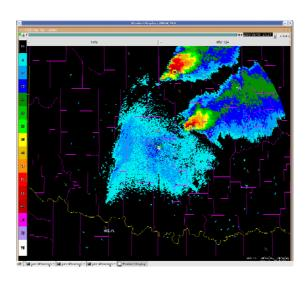
Standard VCP 11 vs: AVSET

VCP 11

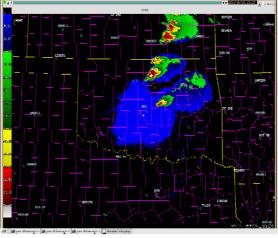


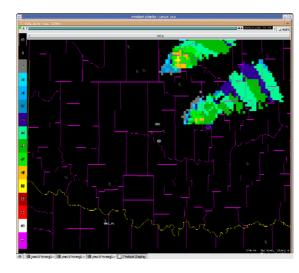








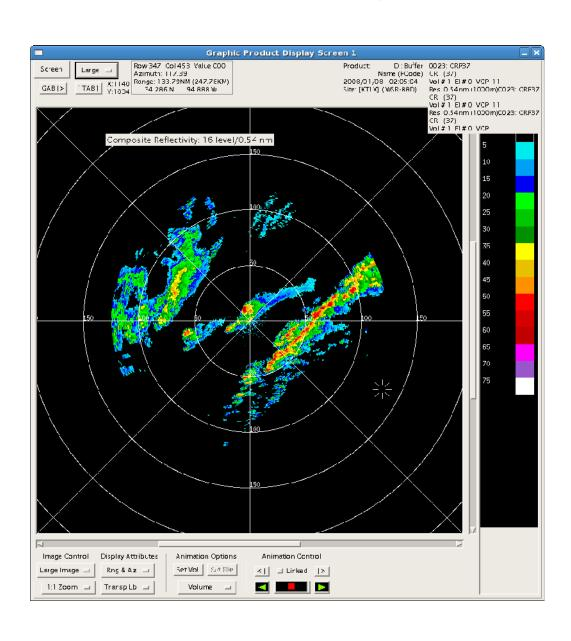




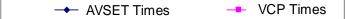
Desktop Testing

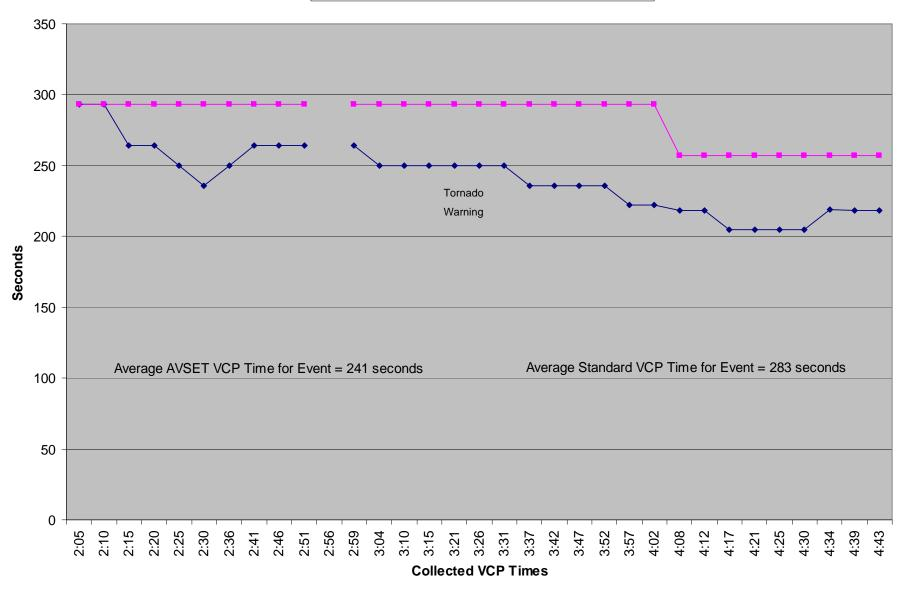
- Desktop testing of the AVSET function using RPG tool that emulates AVSET processing.
- Processes Level II data and "terminates" processing when data coverage falls below AVSET thresholds
- Emulates data collection/termination but cannot change VCP update times.

KTLX Jan 8, 2008

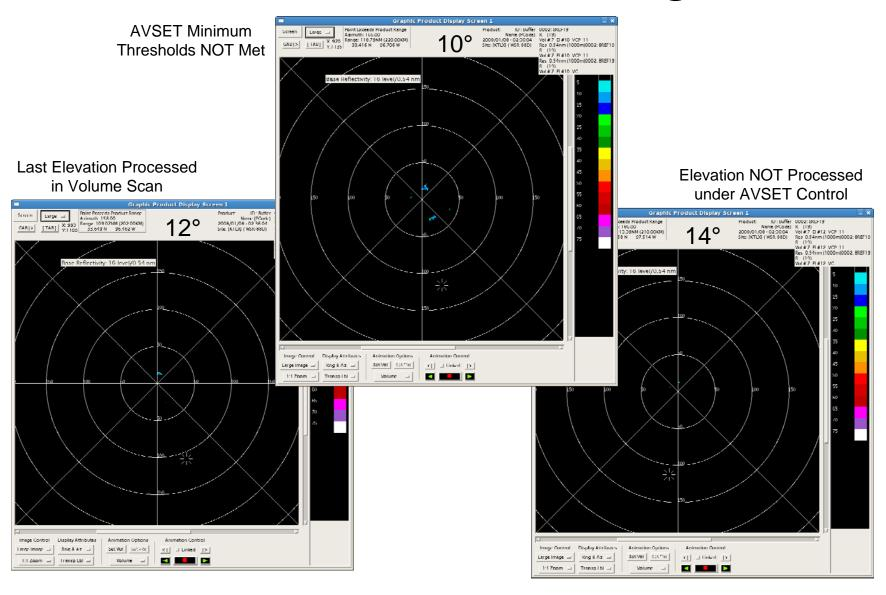


AVSET Performance KTLX 8Jan08



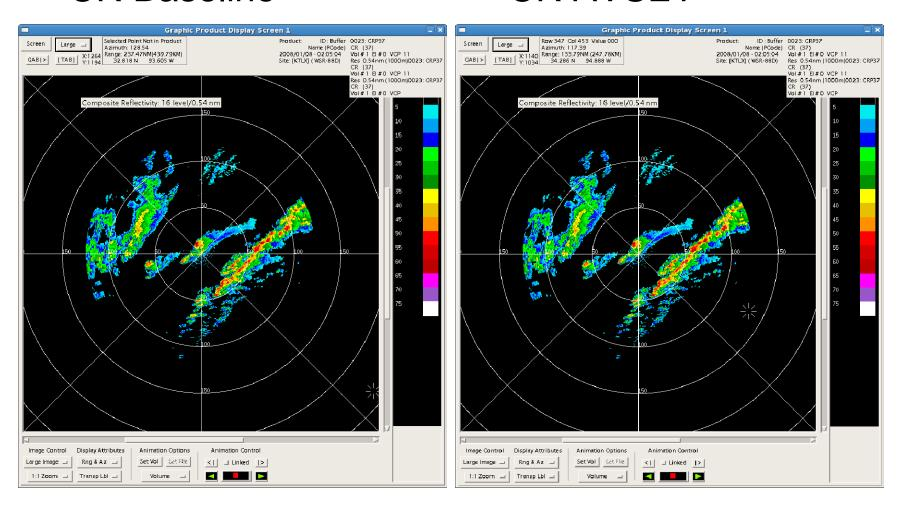


AVSET Processing



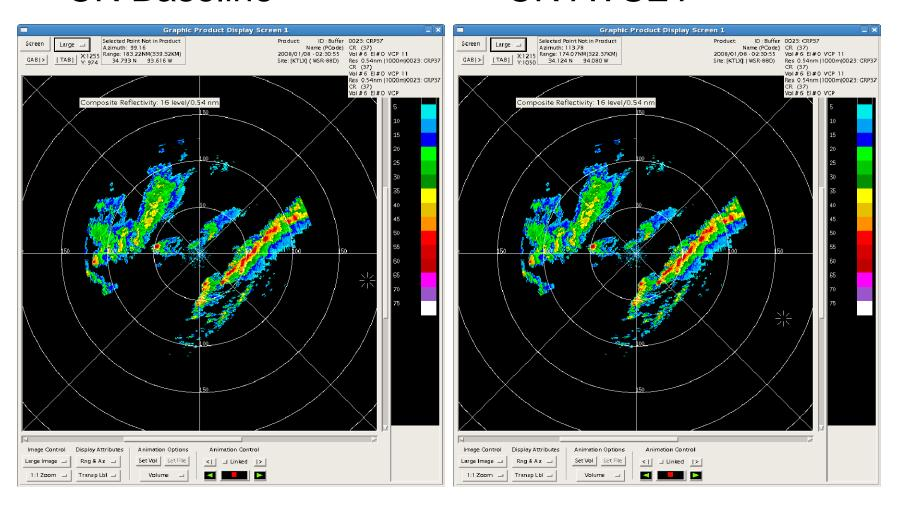
KTLX 8 Jan 2008 0205Z

CR Baseline



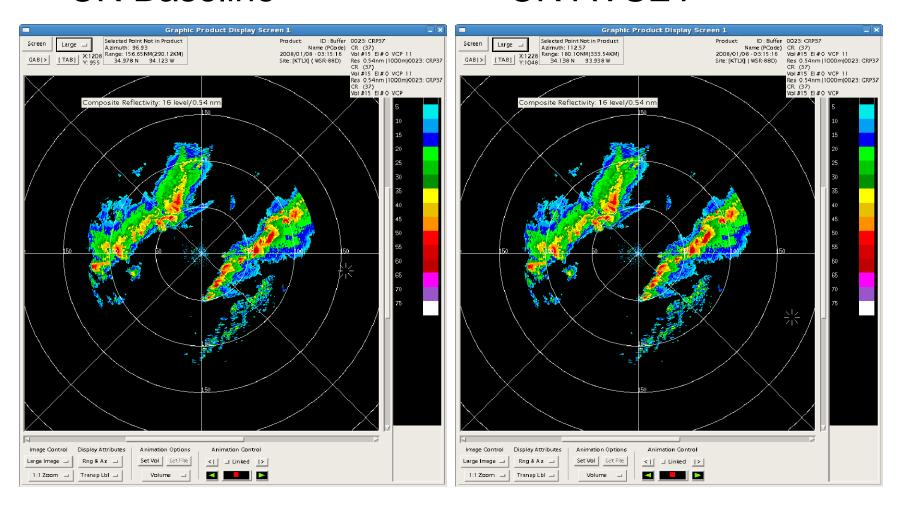
KTLX 8 Jan 2008 0230Z

CR Baseline



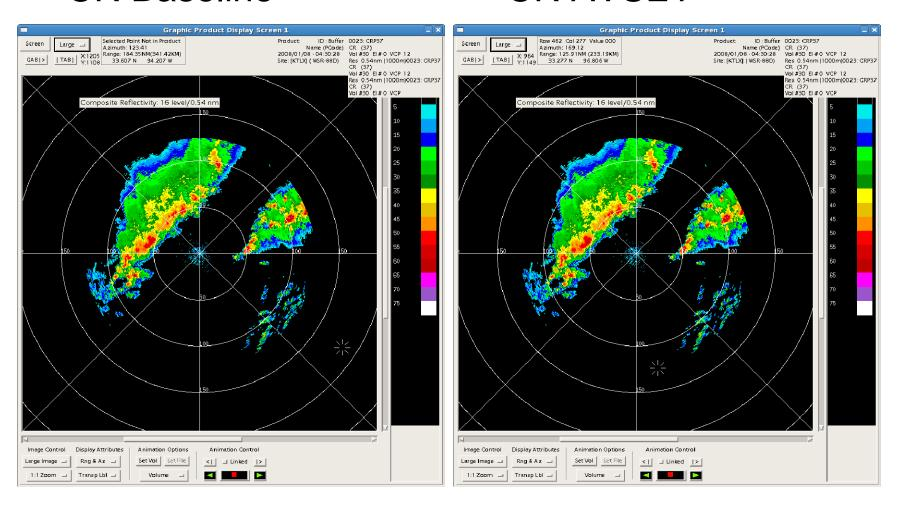
KTLX 8 Jan 2008 0315Z

CR Baseline



KTLX 8 Jan 2008 0430Z

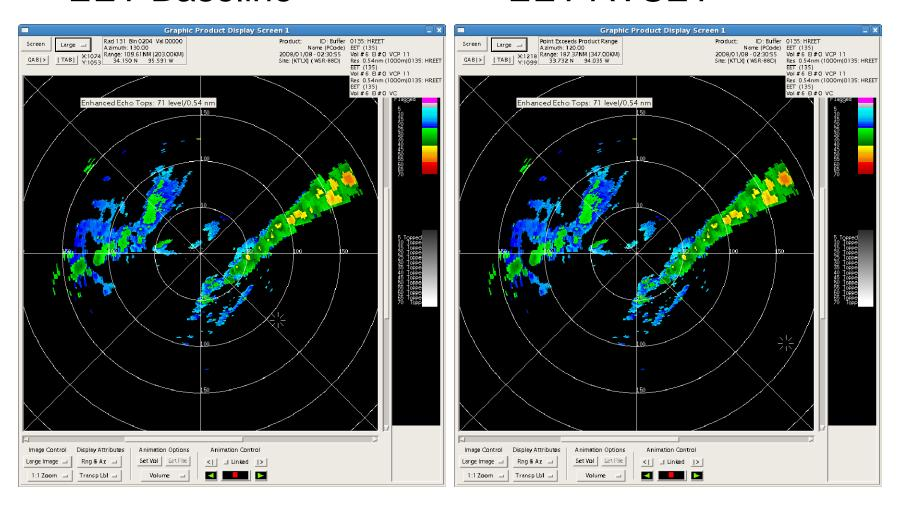
CR Baseline



KTLX 8 Jan 2008 0230Z

EET Baseline

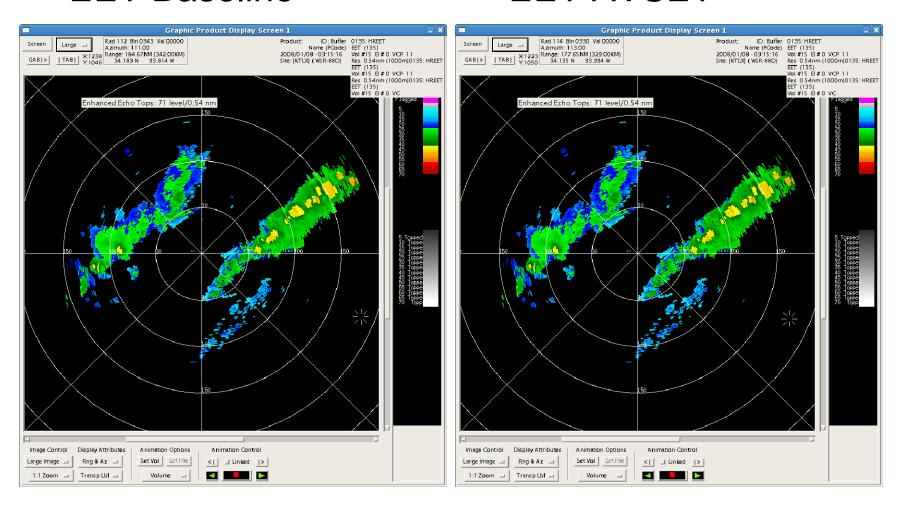
EET AVSET



KTLX 8 Jan 2008 0315Z

EET Baseline

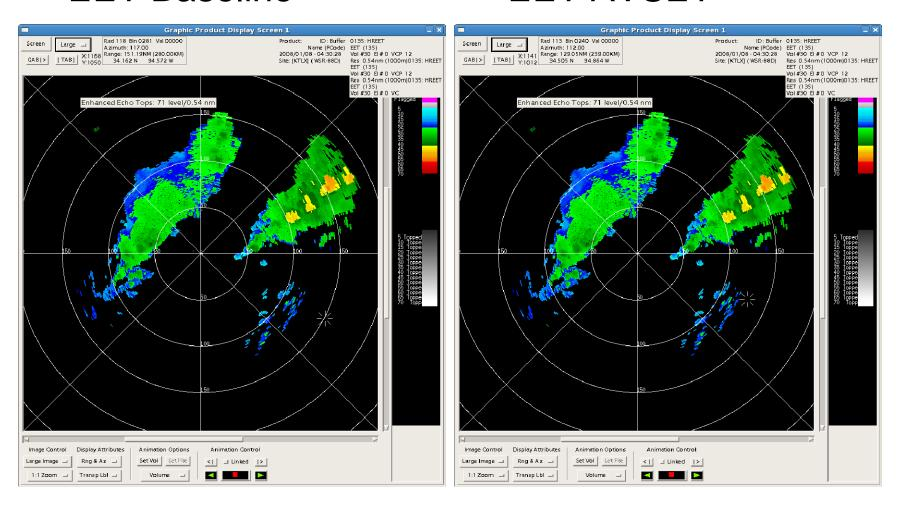
EET AVSET



KTLX 8 Jan 2008 0430Z

EET Baseline

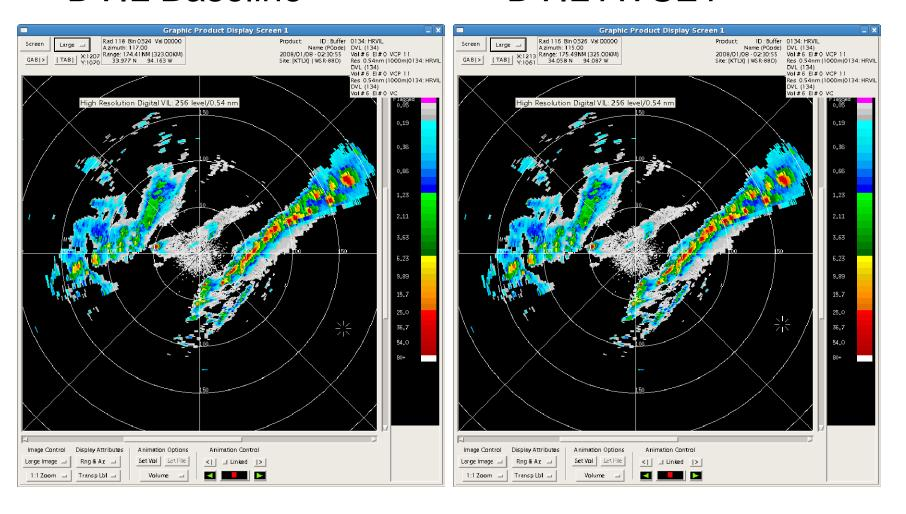
EET AVSET



KTLX 8 Jan 2008 0230Z

DVIL Baseline

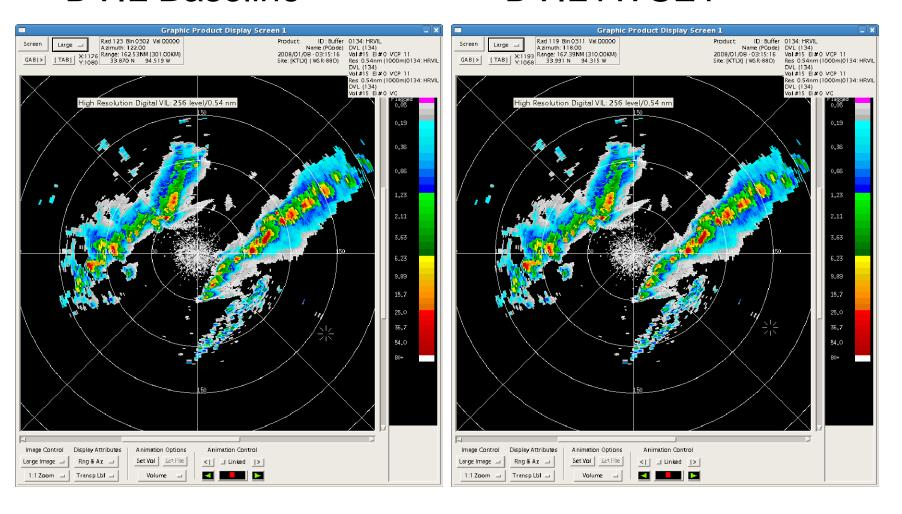
DVIL AVSET



KTLX 8 Jan 2008 0315Z

DVIL Baseline

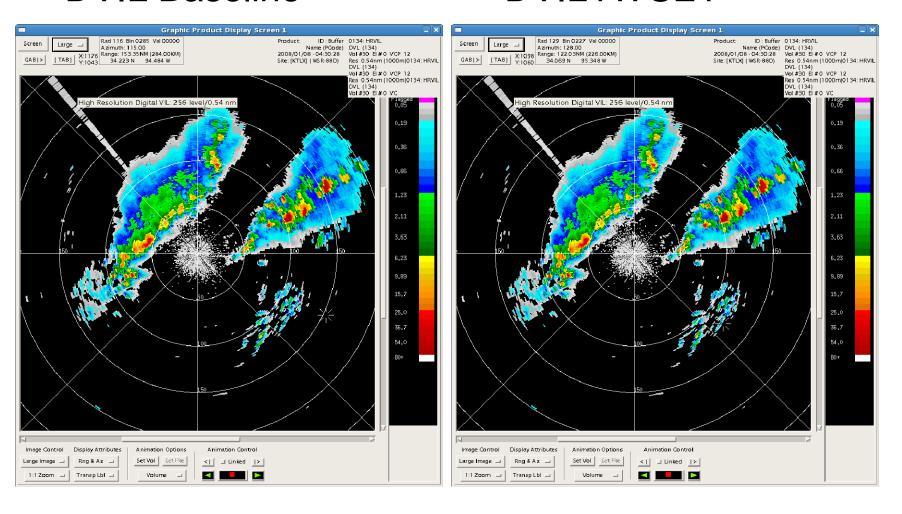
DVIL AVSET



KTLX 8 Jan 2008 0430Z

DVIL Baseline

DVIL AVSET



Preliminary Summary

- The AVSET-controlled VCP times averaged 241 seconds for the 2 ½ hour test case compared with the standard VCP average execution time of 283 seconds.
- Automated comparison of the 968 volume products resulted in a 92% exact (bytebyte) match.

Preliminary Summary

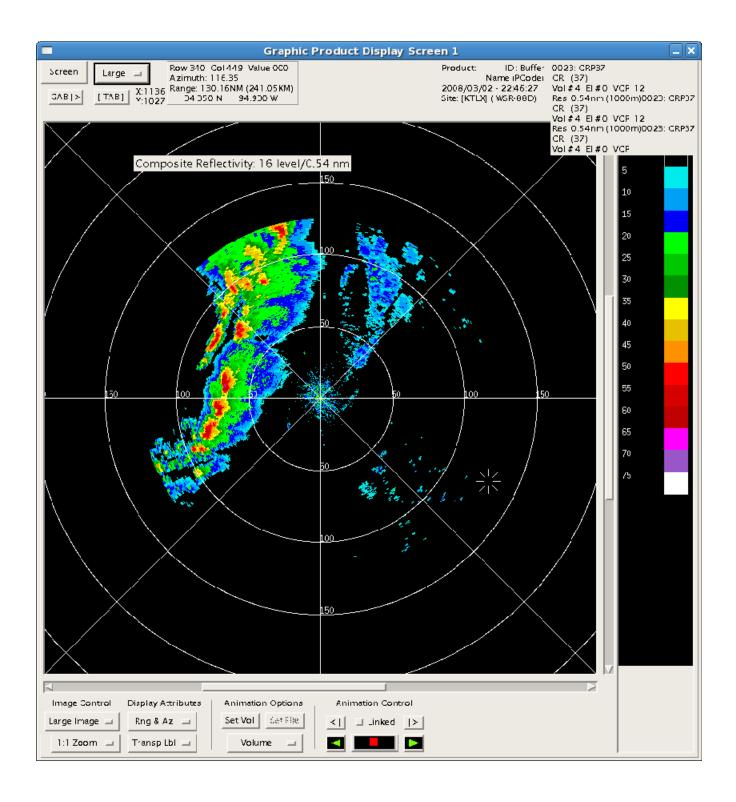
- Visual comparison of the "mis-matched" products revealed very small differences (a single to a few gates) between the "original" and "mis-matched" products
- The differences were confined to within 10nm from the radar.
- In the context of their contribution to the interpretation of the weather event, the "mismatched" gates correspond to operationally insignificant differences in the products.

Real World Testing

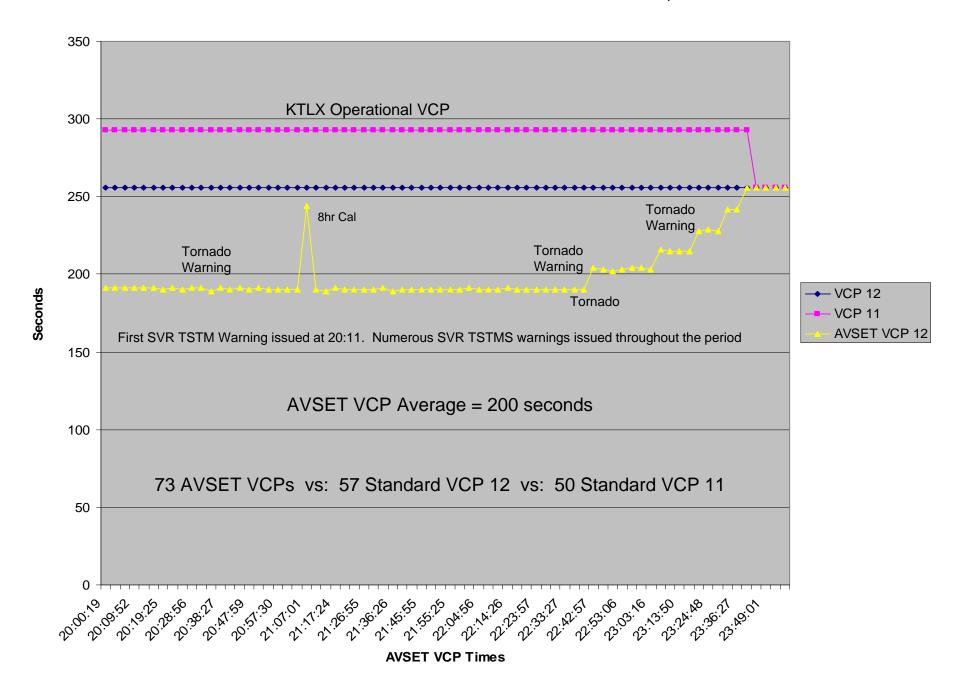
- AVSET ("non-operational" Build 11) installed on ROC Testbed (KCRI).
- KTLX (Build 9) located approximately 10nm NE of KCRI.
- Level II data collected from both sites.

AVSET-Controlled VCP 12

KCRI CR 22:46



AVSET Controlled VCPs vs: VCPs 11 and 12 for Mar 2, 2008 Event



Base Reflectivity

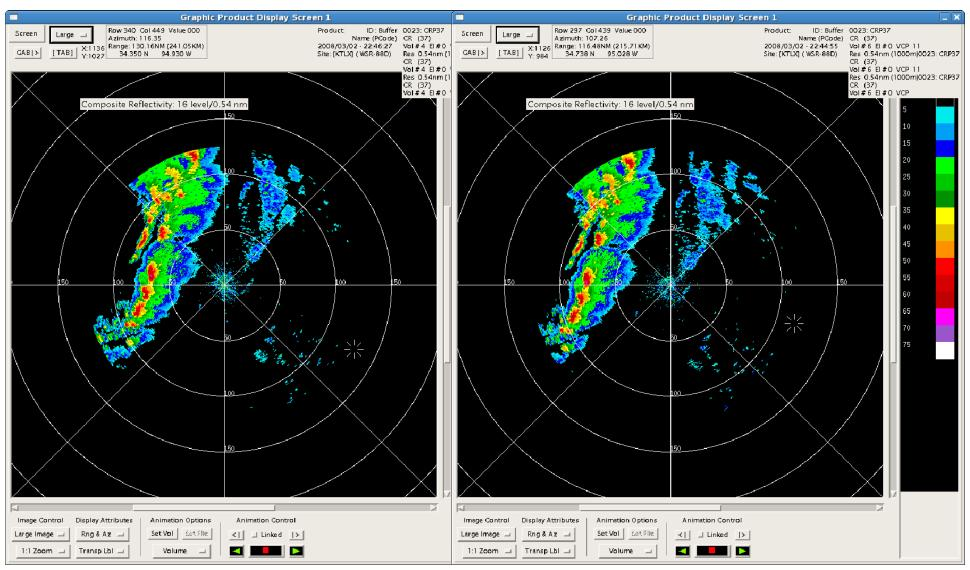
KCRI 8.0° 22:46

KTLX 10.0° 22:44



Composite Reflectivity

KCRI 22:46 KTLX 22:44



Enhanced Echo Tops

KCRI 22:46 KTLX 22:44 Graphic Product Display Screen 1 Graphic Product Display Screen 1 Rad 204 Bin 0099 Val 00000 ID: Buffer 0135: HREET Rad 190 Bin 0110 Val 00000 ID: Buffer 0135: HREET Large _ Large 🗀 Name (PCode) EET (135) Azimuth: 203.00 Azimuth: 189.00 Name (PCode) EET (135) [TAB] X: 880 Range: 52.92NM (98.00KM) 34.522 N 97.695 W 2008/03/02 - 22:46:27 Range: 58.86NM (109.00KM) 2008/03/02 - 22:44:55 Vol#6 El#0 VCP 11 Vol#4 El#0 [TAB] X: 901 R8 Res 0.54nm (1000m)0135: HREET EET (135) _Vol#6 EI#0 VCP 11 Site: [KTLX] (WSR-88D) Res 0.54nm (1 EET (135) 34.366 N 97.463 W Site: [KTLX] (WSR-88D) Vol#4 El#0 Res 0.54nm (1 Res 0.54nm (1000m)0135: HREET EET (135) Vol#4 El#0 Vol#6 El#0 VC Enhanced Echo Tops: 71 level/0.54 nm Enhanced Echo Tops: 71 level/0.54 nm Display Attributes Animation Control Display Attributes Large Image = Rng & Az = Set Vol Set File Rng & Az 🖃 Set Vol Set File ⊒ Linked |> 1:1 Zoom == Transp LbI 🖃 Volume 1:1 Zoom 🖃 Transp Lbl 🖃

Interim Summary

- For the entire 4-hour time period, the AVSETcontrolled VCP times averaged 200 seconds.
- Focusing on the 3-hour period prior to, and including, the tornado, the AVSET-controlled VCP 12 times averaged 190 seconds.
- AVSET enabled KCRI to produce 73 volume scans during the 4-hour period; conversely, only 57 volumes scans executing VCP 12, or 50 volume scans executing VCP 11, would have been possible with AVSET inactive.

Interim Summary

 A visual inspection of the products from KTLX (standard VCP 11 and VCP 12) and KCRI (AVSET-controlled VCP 12) showed only operationally insignificant differences that did not impact the identification and interpretation of the unfolding weather events.

AVSET - Operational Concerns

Missed return due to the Cone-of-Silence

 Communications Load with shorter volume scan durations

Cone-of-Silence

- In Clear-Air Mode, the field has always accepted the risk of the possibility that a "new" updraft (return) would develop above 4.5 degrees (close to the radar).
- AVSETs always samples about 2 degrees higher than the Clear-Air VCPs which results in a significantly smaller "cone-of-silence" than we currently accept.
- The "cone-of-silence" for AVSET is approximately 10kft ARL at a range of 20nm (5kft ARL at a range of 10nm).
- It unlikely that important return would be completely confined to this small "cone of silence", where it would not be detected, for more than a few minutes.
- In the case where there AVSET terminates the volume scan at 6.4 degrees, the VCP update time is approx 190 seconds.

Communications Impact Questions

 What impact will AVSET have on the Narrowband Communications -Specifically Central Data Collection?

 Are there any Techniques available to mitigate the increased bandwidth requirements?

Multicast and FTP Servers (Radar Products Service) List

Reflectivity Reflectivity Reflectivity Reflectivity Reflectivity	19 19 19 19 20	16 16 16 16	0.5 1.5 2.5 3.5 0.5	Echo Tops Vert Integ Liq One Hour Precip Three Hour Precip Storm Total Precip	57 78 79 80	16 16 16 16	n/a n/a n/a n/a n/a
Velocity Velocity	27 27	16 16	0.5 1.5	VAD Wind Profile Digital Precip Array	48 81	0 256	n/a n/a
Velocity	27	16	2.5	Velocity	25	16	n/a
Velocity	27	16	3.5	Base Spectrum Width	28	8	n/a
Storm Rel Velocity	56	16	0.5	Base Spectrum Width	30	8	n/a
Storm Rel Velocity	56	16	1.5	STI	58	0	n/a
Storm Rel Velocity	56	16	2.5	Hail Index	59	0	n/a
Storm Rel Velocity	56	16	3.5	Mesocyclone	60	0	n/a
Composite Ref	36	8	n/a	Mesocyclone	141	0	n/a
Composite Ref	37	16	n/a	TVS	61	0	n/a
Composite Ref	38	16	n/a	Storm Structure	62	0	n/a
Lyr Comp Ref Max	65	8	n/a	SPD	82	0	n/a
Lyr Comp Ref Max	66	8	n/a	Digital HR	32	256	n/a
Lyr Comp Ref Max Lyr Comp Ref Max	90 67	8 16	n/a n/a	Digital STP	138	256	n/a

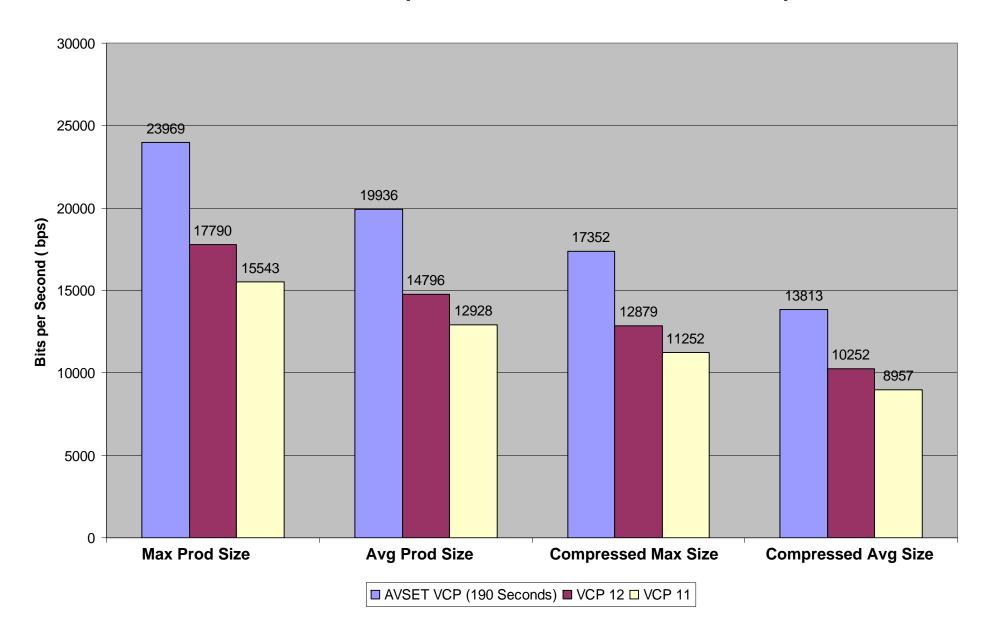
Comms Load Testing

- Performed AVSET communications load test using the 3/2/08 severe convective data set.
- A 1-hour period (22-23Z), which included the tornado touchdown time (22:46Z), was processed to generate the products included on Multicast Product List (acquired from AWIPS).
- The size of each product was recorded using an automated RPG tool. The maximum size and the 1-hour average product size for each individual product type were used in the analysis.

Comms Load with Product Compression

- The same test was performed with RPG product compression applied to the Base Reflectivity, Base Velocity, Base Spectrum Width and Storm Relative Mean Radial Velocity, Composite Reflectivity and Layered Composite Reflectivity products.
- This test was performed to estimate the potential bandwidth savings obtainable by applying product compression.

Standard Product vs. Compressed Product Comm Load Comparison



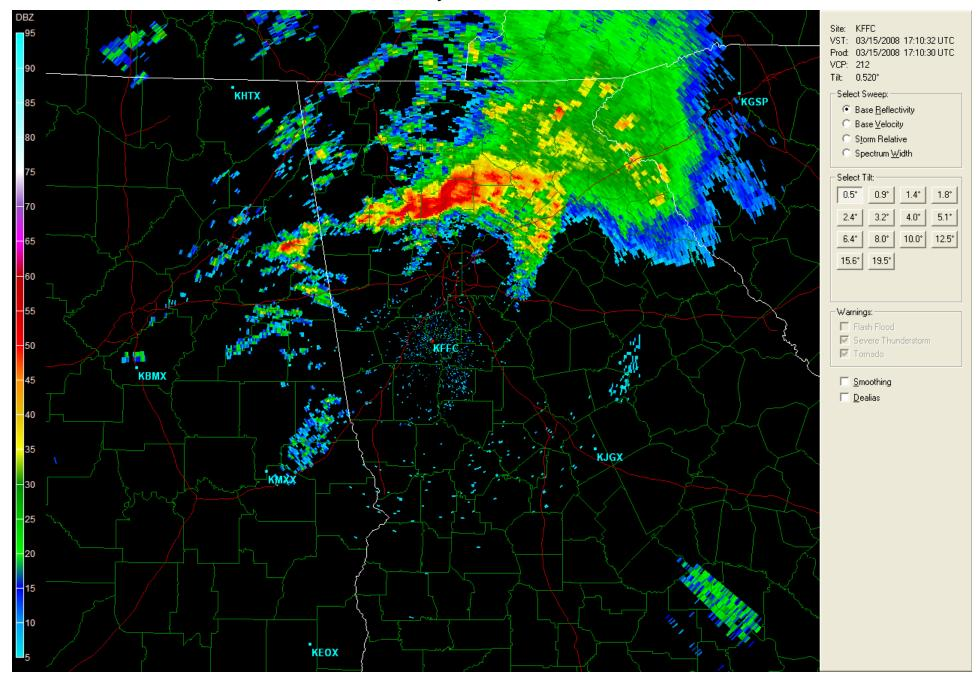
Comms Load Test Summary

- For this test case, AVSET operation increased the Multicast List communications load by approximately 26% to 24kbps.
- However, when applying product compression to only the listed six product types, the bandwidth required to support the fastest AVSET update was reduced to levels below the current VCP 12 baseline.
- A CCR has been submitted to enable product compression.

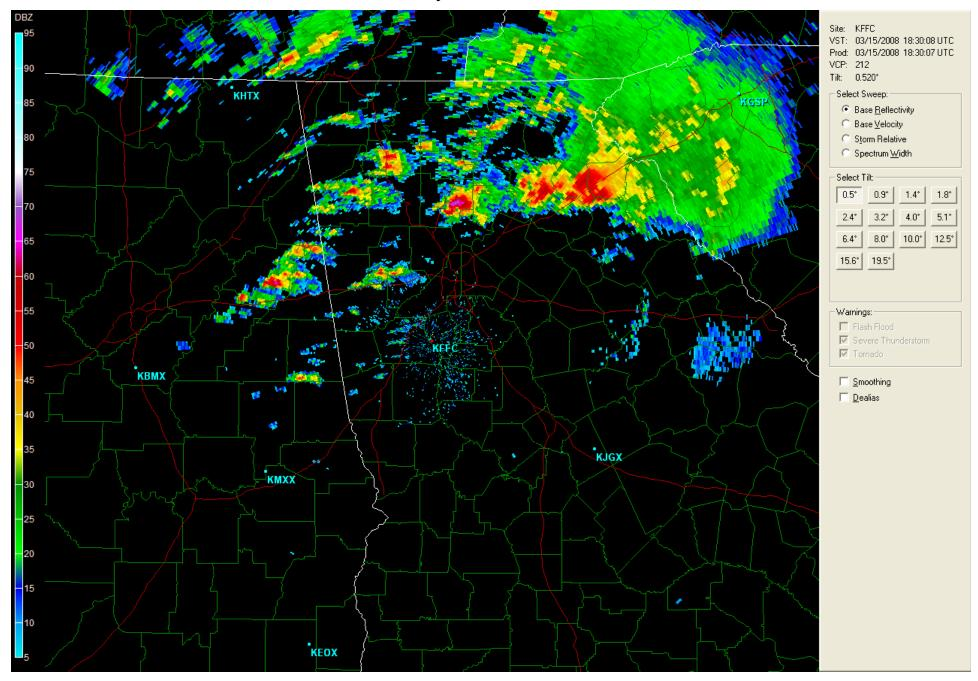
AVSET Test Case

KFCC Mar 15, 2008

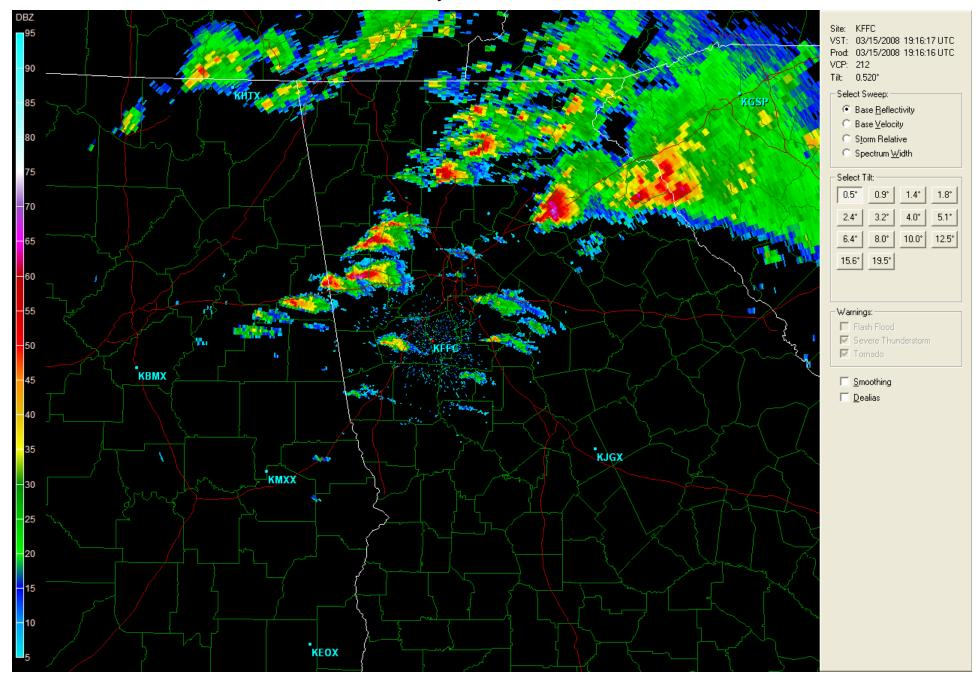
KFCC Reflectivity 0.5 17:10



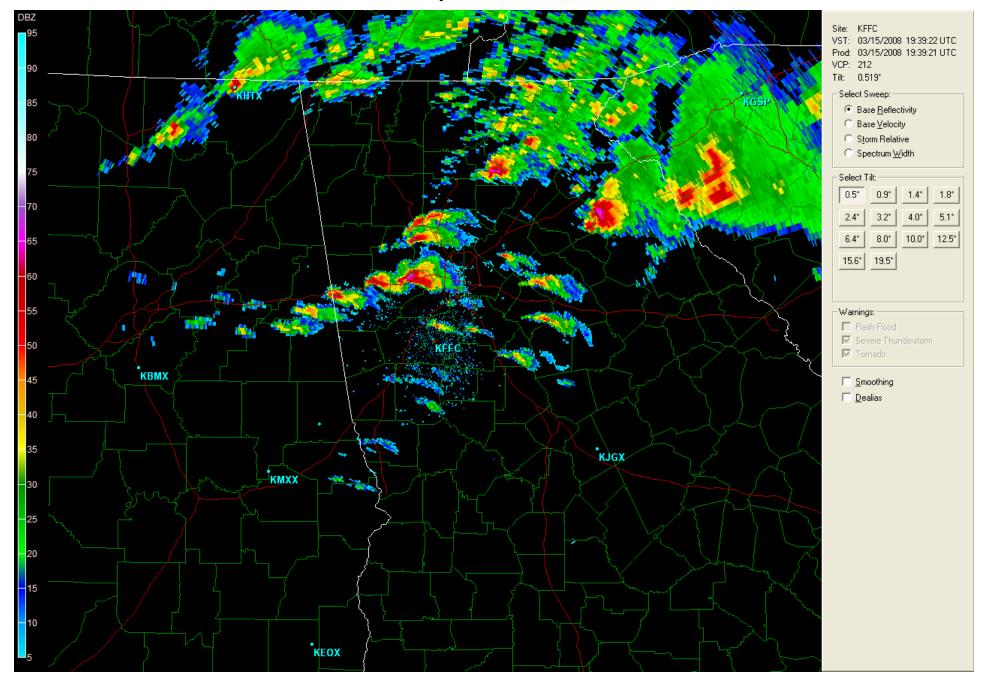
KFCC Reflectivity 0.5 18:30



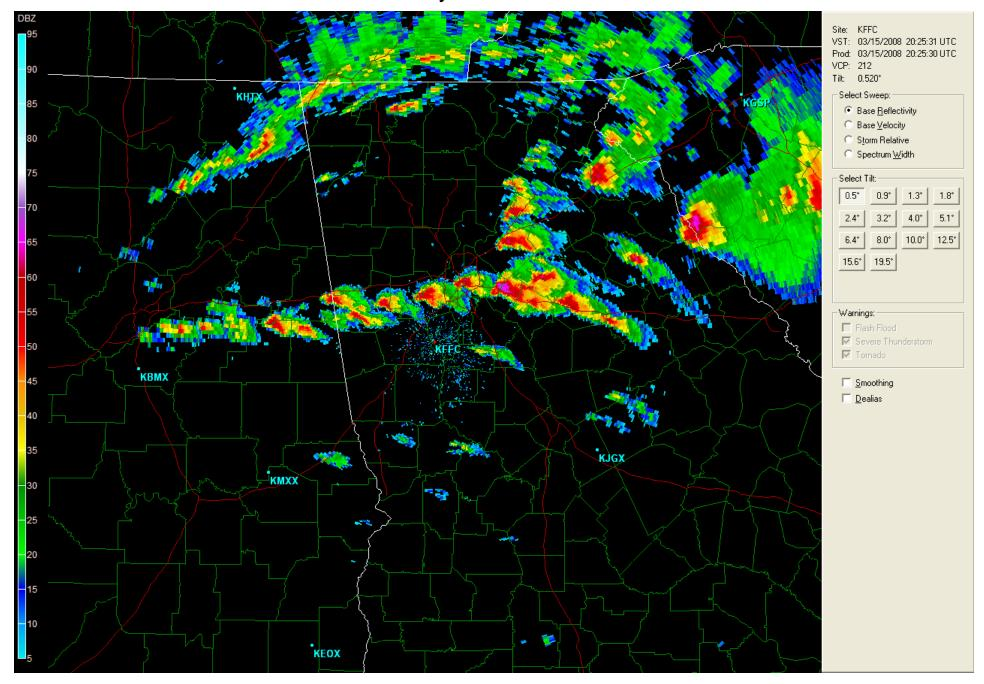
KFCC Reflectivity 0.5 19:16



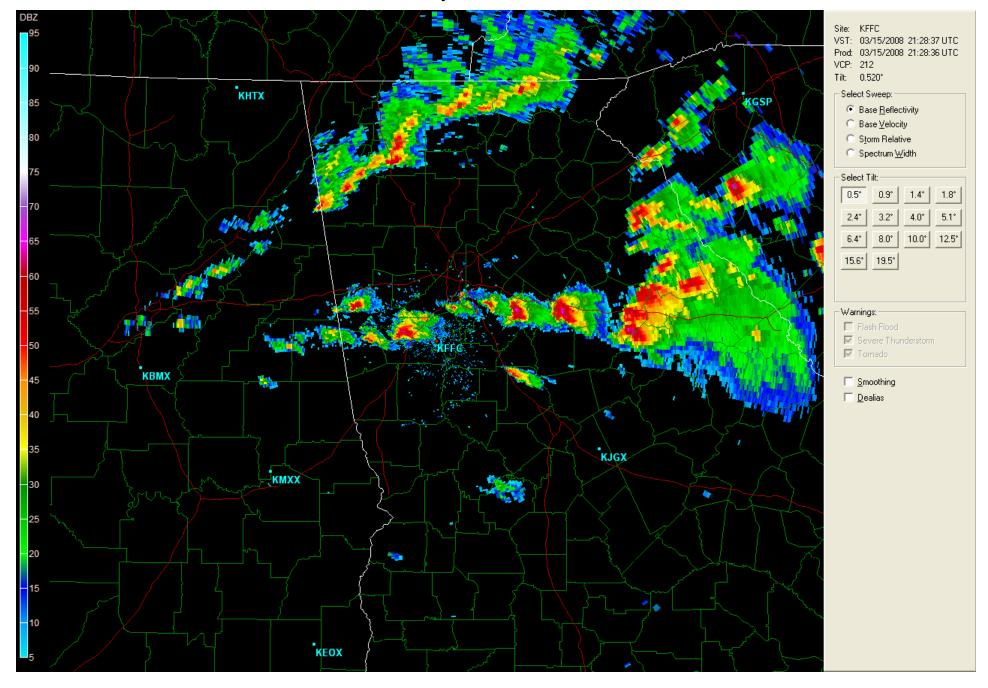
KFCC Reflectivity 0.5 19:39



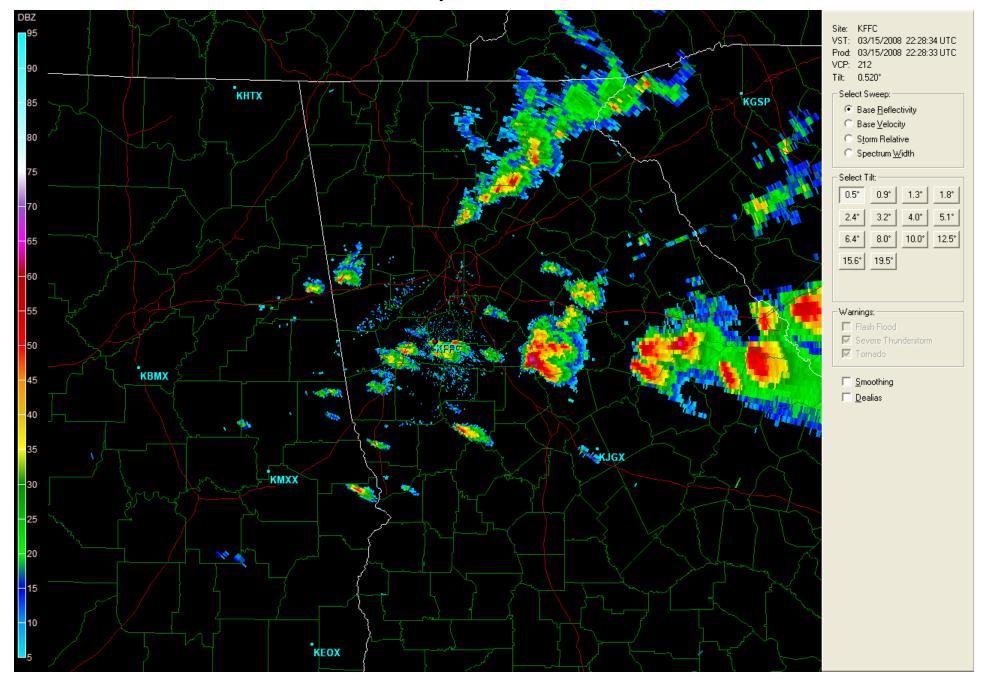
KFCC Reflectivity 0.5 20:25



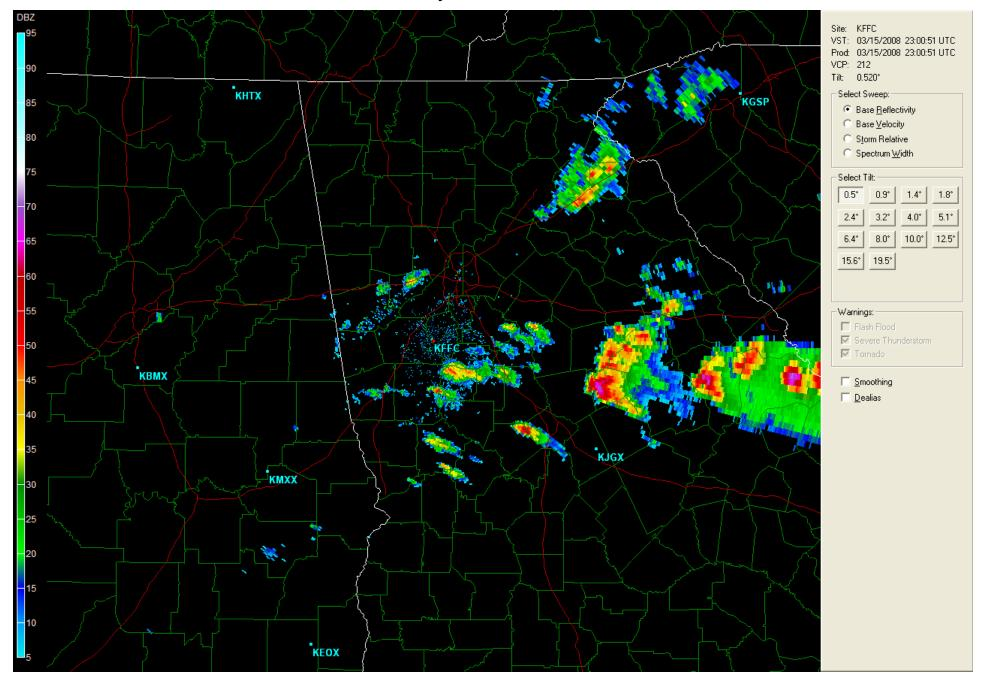
KFCC Reflectivity 0.5 21:28



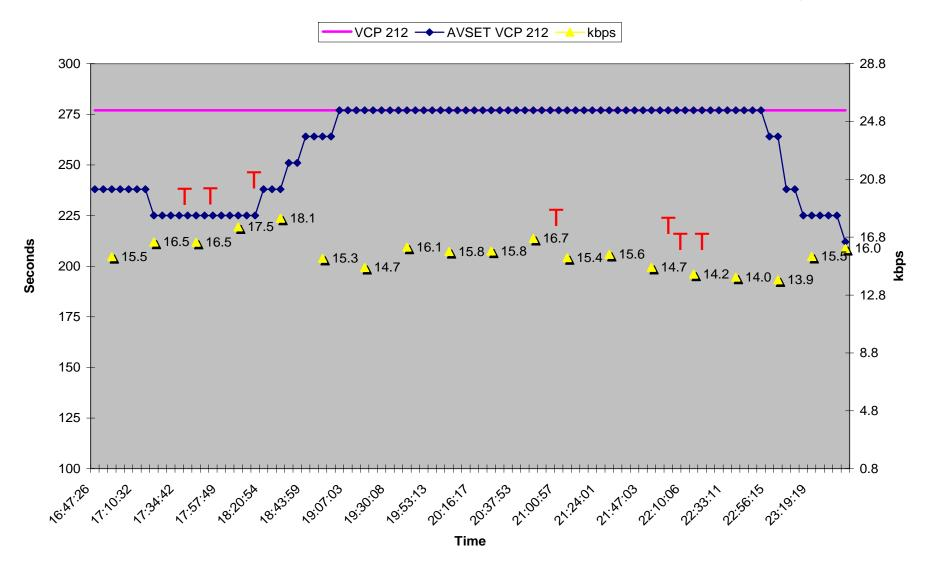
KFCC Reflectivity 0.5 22:28

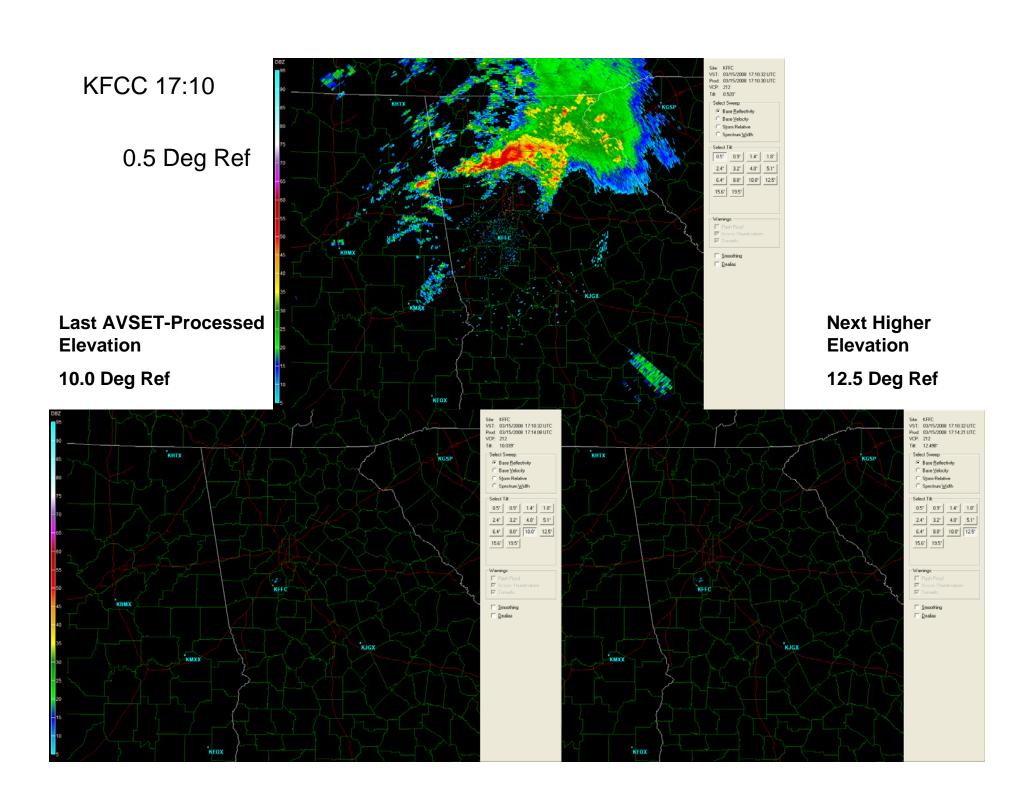


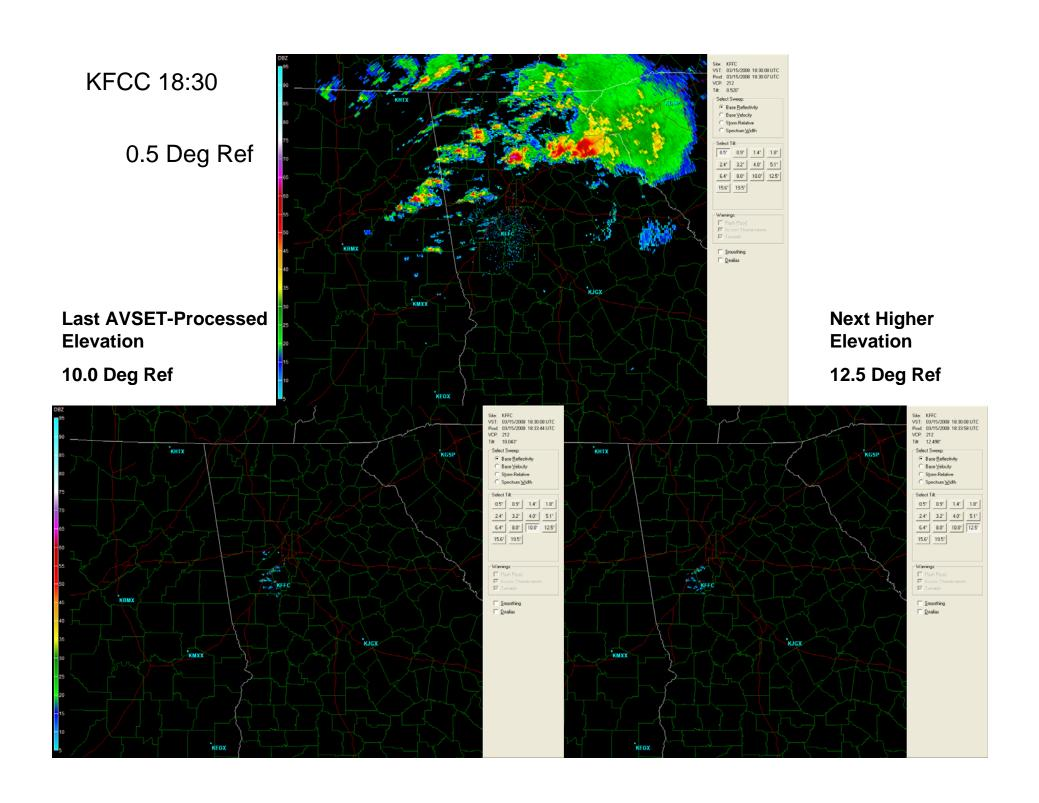
KFCC Reflectivity 0.5 23:00




KFCC Mar 15, 2008 VCP Comparison and Multicast Bandwidth Usage



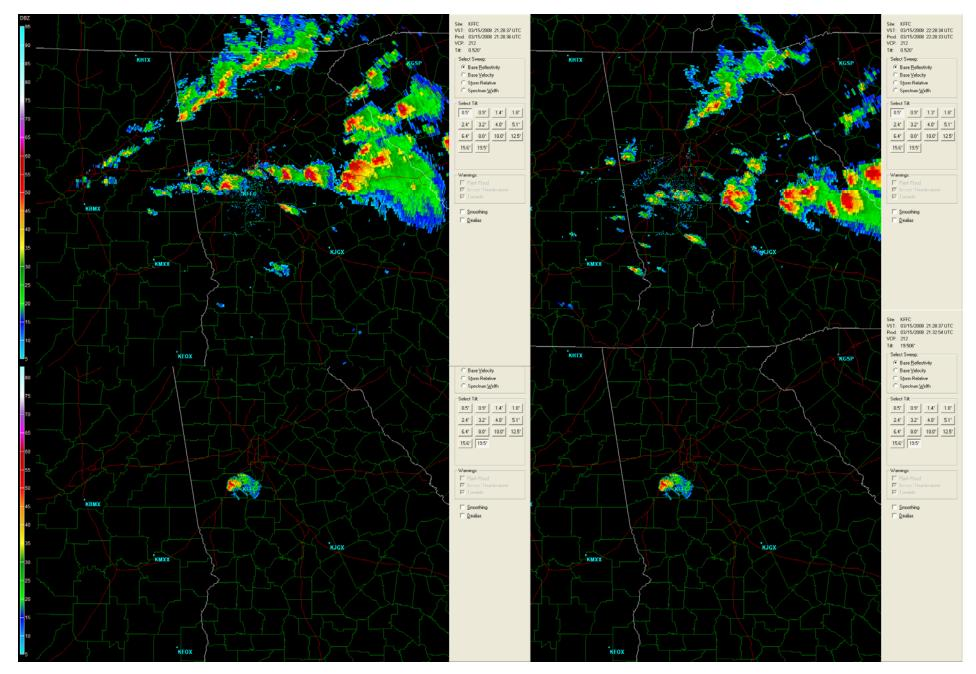


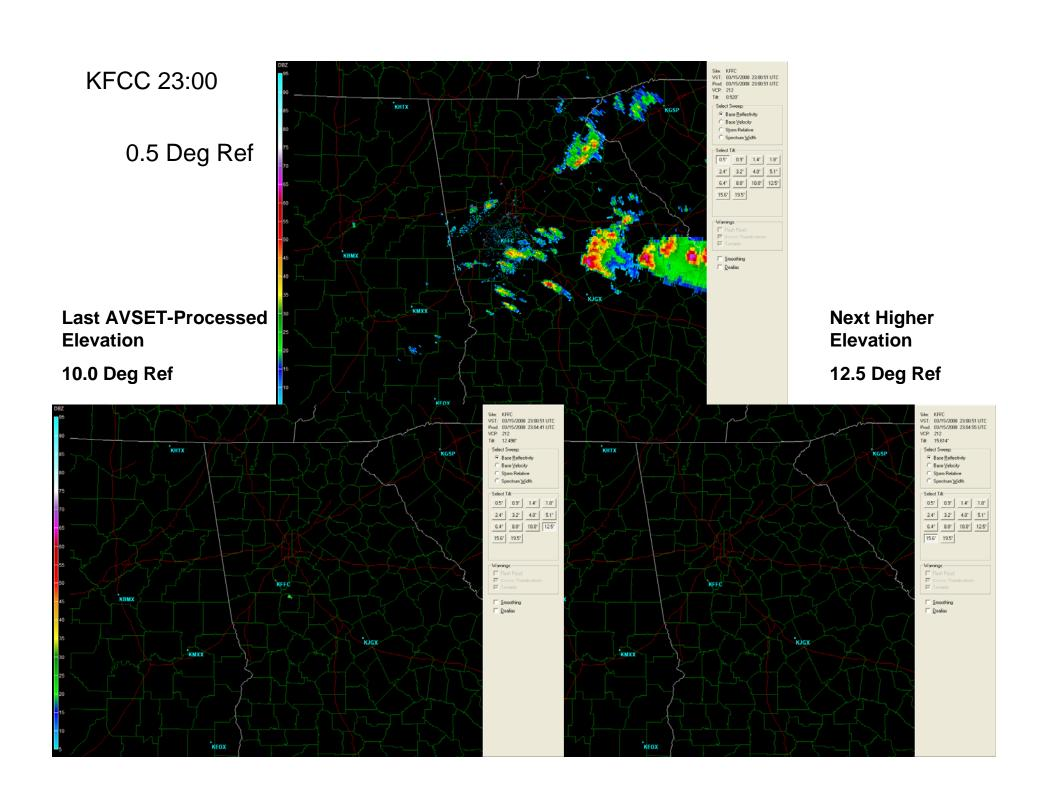


KFCC 19:16 KFCC 20:25



KFCC 21:28 KFCC 22:28





Summary

- WSR-88D VCPs were designed to automatically and continuously scan predefined elevation angles.
- This scheme results in each VCP having a particular periodic update cycle that does not change, regardless of the current meteorological conditions.
- The only way to change the update period is to invoke another VCP and accept its elevation scans and periodic update rate.

Summary (cont)

- The AVSET function evaluates the return on each elevation above 5° and terminates the current volume scan after the radar has scanned all elevations with important return.
- AVSET shortens the elapse time between data collection on low elevation angles (and generating volume-based products) during periods when no significant data are available on the higher tilts.
- The AVSET function results in faster volume scan update times without impacting the quality and accuracy of the base data estimates.
- AVSET works with all Precipitation Mode VCPs

Future Plans

- Test and analysis are on-going at ROC
- AVSET is currently under OSIP (Stage 2)
- WSR-88D CCR in review (Disapproved by NWS due to communication impact concerns and desire for more testing)
- SREC briefing seeking CCR approval scheduled for Jun 08.